

Item:	
Quantity:	
Project: _	

Royal Series

|--|





RFT-DS with optional casters and heat lamp

RFT-25 with optional casters

Standard Features

- All stainless steel front and sides
- 25 lb capacity stainless steel tank assembly (RFT-25) (Can not be free standing)
- Frying Area: 6¾" x 14" (RFT-25)
- Cast iron burners rated at 38,000 BTU/hr each
- Millivolt control system with 100% safety shut off
- Thermostatic control with 200°-400° F range
- Single fry baskets with plastic coated handles for ease of handling
- 1¼" full port drain valve
- 6" high adjustable heavy duty legs
- One year limited warranty, parts and labor
- Five year limited (prorated) warranty on S/S tank
- DS Dump Station

Gas Type: ☐ Natural ☐ LP	
Elevation (if above 2000 ft.):	

Options and Accessories

- ☐ Stainless steel tank cover
- ☐ Stainless steel side splash guard
- ☐ Stainless steel joiner strip
- ☐ 48" quick disconnect and restraining cable
- □ 5" swivel casters
- ☐ Heat lamp for RFT-DS

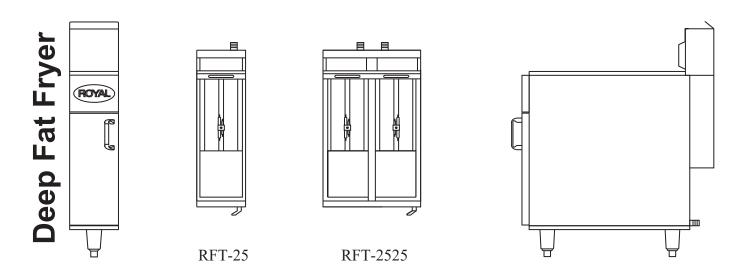
NOTE:

The RFT-25 fryer is not a stand alone fryer. It must be attached to another piece of equipment.









Model Number	Cooking Area	Number of Burners	Total BTU	Ship Weight
RFT-25	6¾" x 14"	2	76,000	115 lbs.
RFT-2525	(2) 6¾" x 14"	4	152,000	230 lbs.
RFT-DS				130 lbs.

Notes:

■ Burner rated at 38,000 BTU/hr each

Gas Connection:

3/4" NPT on the left hand rear of the appliance. No external pressure regulator required.

Electrical:

For optional heat lamp on RFT-DS: 120V, 60Hz, 1 phase, 6 amps

RFT-25 fryer cannot be a stand alone fryer.

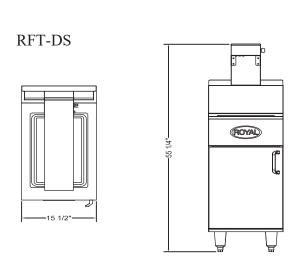
Gas Pressure:

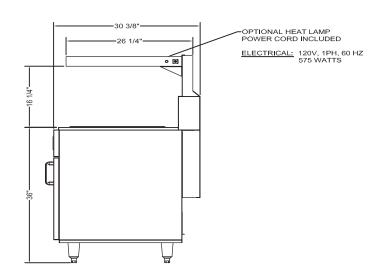
4" W.C.	Natural Gas
11" W.C.	Propane

Clearances:

	Combustible	Non-Combustible
Rear	6"	0"
Sides	6"	0"

Specify type of gas and altitude, if over 2,000 feet, when ordering.





Due to continuing product development to ensure best possible performance, these specifications are subject to change without prior notification.